The Model 26 and B26 are field testable, backflow protected wall faucets intended for irrigation purposes in mild climate areas. The Model B26 is enclosed in a wall mounted box. Both models are designed to blend with modern architecture for installation on or in homes, service stations, churches, motels, drivein restaurants, etc. The Model Y26 is designed to be used on a stand pipe in the lawn and garden, etc.

SPECIFICATIONS:

MODEL 50HF BACKFLOW PREVENTER -

Patent Pending

- ASSE 1052 Approved
- Listed by IAPMO
- Field Testable
- Two Independent Check Valves
- · Drains automatically when hose is removed
- · No spray back

FEATURES:

EPDM PACKING: Prevents leaking.

PACKING NUT: Adjustable brass nut with deep stem

guard.

VALVE SEAT: Standard "O" size washer.

HANDLES: Furnished with polycarbonate wheel handle

and loose tee key. Optional: Metal wheel handle.

INLETS: Model 26 as shown below.

Model B26: 26P- ½ or 26P ¾ only.

Model Y26: ¾ " FPT.

MAX PRESSURE: 125 p.s.i.

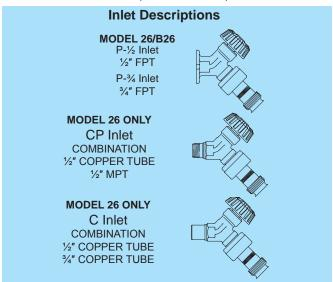
MAX TEMPERATURE: 120° F

SHIPPING WEIGHT: (per unit)

MODEL 26 & Y26: 1.2 lbs

MODEL B26: 14.6 lbs (brass or chrome box)

6.5 lbs (aluminum box)



For Installation / Troubleshooting Instructions go to www.woodfordmfg.com or call 1-800-621-6032

Wall Faucets



Model 26/B26/Y26



Exterior Finish:
Standard - Chrome
Optional- Rough Brass (BR) or Polished Chrome (PC)



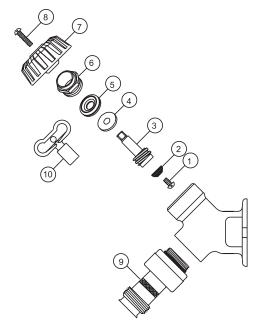
Exterior Finish:
Standard - Chrome
Optional- Rough Brass (BR) or Polished Brass (PB)
Other Options: Anodized Aluminum Box and Door

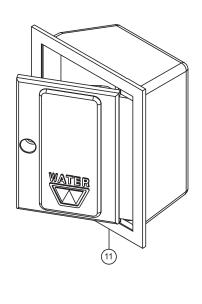


Exterior Finish:
Standard - Chrome
Optional- Rough Brass (BR) or Polished Chrome (PC)

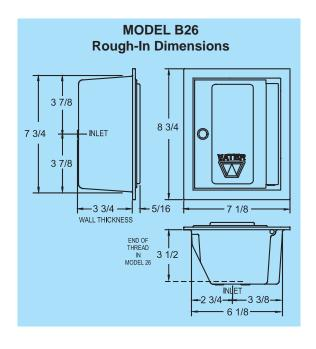
©2012 WOODFORD Mfg. Rev. 02/12 Form No. 26.109







MODEL 26/B26/Y26 PARTS LIST		
ITEM	PART#	DESCRIPTION
1	30009	Washer Screw
2	30008	Washer
3	30104	Operating Stem
4	30105	Packing Support Washer
5	30247	EPDM Packing
6	30109	Packing Nut - chrome
	30107	Packing Nut - Brass
7	30120	Wheel Handle - Clear
	30233	Wheel Handle - Tan
8	30121	Handle Screw - Nickel
	30002	Handle Screw - Brass
9	50HF-CH	50HF Backflow Preventer - Chrome
	50HF-BR	50HF Backflow Preventer - Brass
10	50009	Tee Key
11	B26BX	Box/Door Assembly - Chrome
	B26BX-BR	Box/Door Assembly - Brass
	B26BX-PB	Box/Door Assembly - Polished Brass
	B26BX-AL	Box/Door Assembly - Anodized Aluminum
	RK-24	Chrome Repair Kit (Includes items 1-8)
	RK-H34	Brass Repair Kit (Includes items 1-8)



Manufactured under one or more of the following patents: U.S. Patents: 3,414,001; 3,543,786; 4,178,956; 4,316,481; D216,790; D216,791; D277,365; D277,366; Canada Patents: 822,458; 852,529; 865,995

For more information contact...

WOODFORD MANUFACTURING COMPANY, LLC.