FOR NON-FREEZING AREAS ONLY.

The Model 76, B76, and RB76 are backflow protected wall hydrants designed for irrigation purposes in mild climate areas or within temperature controlled malls and plazas.

SPECIFICATIONS:

PATENTED HIGH FLOW DOUBLE CHECK BACKFLOW PREVENTER

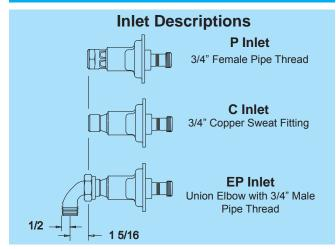
- NIDEL® Model 50HF with ¾ inch male hose thread
- ASSE Standard 1052 approved
- Field Testable
- · Two Independent Check Valves
- · Drains automatically when hose is removed
- No spray back

FEATURES:

- · Permanent type brass valve body with hemispherical seating surface.
- · No Lead Solder on all solder joints.
- · Hardened stainless steel stem resists damage.
- · EPDM packing with adjustable packing nut
- · Loose key operates hydrant.
- · Three inlet options (See below)
- Max Pressure: 125 p.s.i.Max Temperature: 120° F
- · Patents: https://www.Woodfordmfg.com/patents/
- · Shipping Weight: Model 76......3.3 lbs

Model B76....11.5 lbs Model RB76...8.1 lbs

For Installation / Troubleshooting Instructions go to www.woodfordmfg.com or call 1-800-621-6032



Specify as follows:

Wall hydrant shall be Woodford Model 76 (exposed type), B76 or RB76 (concealed box type), with ASSE 1052 approved NIDEL® Model 50HF backflow preventer. ¾" inlet and outlet (specify type of inlet). Hardened stainless steel operating stem. Packing nut secured with lock nut. Permanent type valve body with large hemispherical seating surface. Exterior finish to be Chrome Plated (options: Polished Brass or Rough Brass). Loose tee key to be furnished with each hydrant.

Close Coupled Wall Hydrants



With Patented Model 50 High Flow Double Check Backflow Preventer

Model 76/B76/RB76



Exterior Finish: Standard - Chrome (CH) Optional - Brass (BR) Polished Brass (PB)



Square Box & Door Exterior Finish:

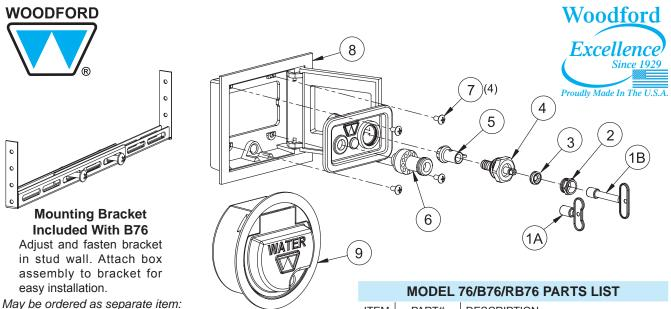
Standard - Chrome (CH) Optional - Brass (BR) Polished Brass (PB)



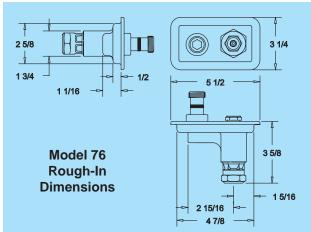
Optional Round Box & Door Exterior Finish:

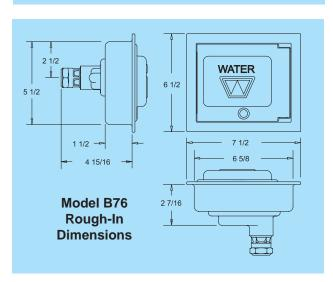
Standard - Chrome (CH) Install through 6" diameter hole.

When ordering, specify model number, inlet and finish.

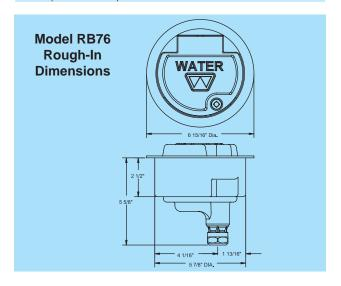


May be ordered as separate item: RK-Bracket





MODEL 76/B76/RB76 PARTS LIST		
ITEM	PART#	DESCRIPTION
1A	50009	Tee Key
1B	50010	Long Tee Key (Box Models)
2	30109 30107	Packing Nut - chrome Packing Nut - brass
3	30247	Packing
4	55177 55176	Head Nut Assembly - chrome Head Nut Assembly - brass
5	55105	Yoke Nut & Valve Assembly
6	50HF-CH 50HF-BR	NIDEL® 50HF Backflow Preventer - chrome NIDEL® 50HF Backflow Preventer - brass
7	51049	Truss Head Screws (4)
8	74BX	Square Box/Door Assembly - chrome standard
9	RB74BX	Round Box/Door Assembly - chrome
	RK-71	Chrome Repair Kit (Includes Items 1-5)



For more information contact...

WOODFORD MANUFACTURING COMPANY, LLC.