The Model HC67 & HCB67 are freezeless hot and cold mixer wall hydrants with automatic draining and hose connection Backflow Prevention. Hydrant drains when shut off, even if hose is attached. The Model HCB67 is enclosed in a flush mounted wall box. Both models are designed for commercial irrigation purposes where outside Hot & Cold water service is required.

SPECIFICATIONS:

PATENTED HIGH FLOW DOUBLE CHECK BACKFLOW PREVENTER

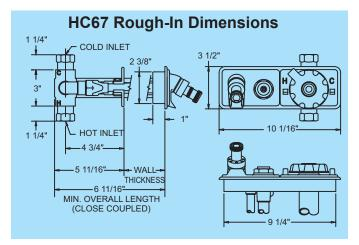
- NIDEL® Model 50HA with ¾ inch male hose thread
- ASSE Standard 1052 approved
- Field Testable
- · Two Independent Check Valves
- · Drains automatically when hose is removed
- · No spray back

FEATURES:

- Permanent type brass valve body with hemispherical seating surface.
- One piece valve plunger accurately controls both flow and drainage with a minimum number of turns and without need for adjustments.
- Drains under nozzle away from hands of operator and with a lip to divert water away from building.
- · Copper casing tubes.
- · No Lead Solder on all solder joints.
- · Hardened stainless steel stem resists damage.
- · Loose key operates hydrant.
- 3/8" solid brass operating rod.
- · 3/4" FPT Hot & Cold Inlets
- · Check valves are located in each inlet to prevent migration
- Wall clamp furnished on all 60 series except close coupled.
- Max Pressure: 125 p.s.i.
- Max Temperature: 120° F

ACCESS! DO NOT INSTALL WITHOUT SERVICE ACCESS TO MIXER BODY AND INLETS.

For Troubleshooting Instructions: https://www.woodfordmfg.com Patented and Patent Pending see https://www.woodfordmfg.com/patents



Freezeless Wall Hydrants Hot & Cold Mixer Automatic Draining




With Patented Model 50 High Flow Double Check Backflow Preventer

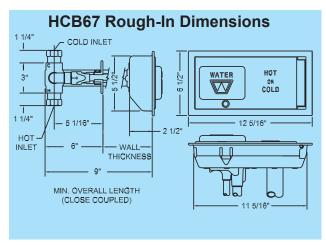
Model HC67/HCB67



Exterior Finish
Standard - Chrome (CH)



Exterior Finish: Box & Door Standard - Chrome (CH)

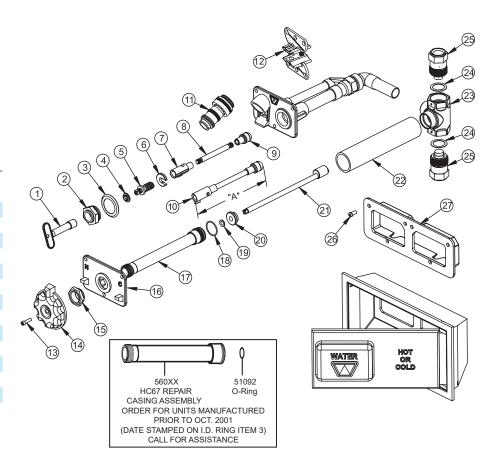


When ordering, specify model number and wall thickness.



Item 10 - Operating Rod Assy. "A"

Wall	Thickness	Langth	Part No.		
67	B67/RB67	Length			
CC	CC	3 1/2"	55401		
2	4	4 1/2"	55402		
4	6	6 1/2"	55404		
6	8	8 1/2"	55406		
8	10	10 1/2"	55408		
10	12	12 1/2"	55410		
12	14	14 1/2"	55412		
14	16	16 1/2"	55414		
16	18	18 1/2"	55416		
18	20	20 1/2"	55418		
20	22	22 1/2"	55420		
22	24	24 1/2"	55422		
24	N/A	26 1/2"	55424		



MODEL HC67 PARTS LIST							
ITEM	PART#	DESCRIPTION					
1	50009	Tee Key					
	50010	Long Tee Key (Box Models)					
2	50264	Head Nut - chrome					
	50265	Head Nut - brass					
3	50583	I.D. Ring					
4	50252	Stem Washer					
5	55062	Stem Screw					
6	50251	"C" Washer					
7	51014	Yoke Nut					
8		Operating Rod (Sold As Item 10 Only)					
9	50250	Plunger					
10	554XX	Operating Rod Assembly (Includes Items 7, 8 & 9)					
11	50HA-CH	NIDEL® 50HA Backflow Preventer - chrome					
	50HA-BR	NIDEL® 50HA Backflow Preventer - brass					
12	55063	Wall Clamp Assembly					
13	50559	Handle Screw					
14	50547	Handle - brass					
	50548	Handle - chrome					

MODEL HC67 PARTS LIST									
ITEM	PAR	T#	DE	SCRIPTI	ON				
15	505	45	Locking Nut						
16	505	43	Face Plate - brass						
	505	44	Face Plate - chrome						
17	361	XX	HC67 Casing Assembly (Includes Items 18 & 19) - Call for assistance						
18	510	93	O-Ring AS-023						
19	510	92	O-Ring AS-110						
20	505	29	Support Washer						
21	550	8X	Rod Assembly - Call for assistance						
22	505	3X	Casing Shield - Call for assistance						
23	505	00	Mixer Body						
24	505	02	Gasket (2 required)						
25	550	79	Shuttle Housing Assembly (2 required)						
26	510	50	Tamper Proof Screws (6 required)						
27	505	42	Wall Plate - chrome						
	505	41	Wall Plate - brass						
	RK-	65	Chrome Repair Kit (Includes Items 1-7 & 9)						
	RK-	HC	HC/HCB Repair Kit (Includes Items 18 19, 20, 24, 25)						
12	14	16		18	20	22	24		

Wall Thickness (In)	CC	4	6	8	10	12	14	16	18	20	22	24
Overall Length* (In)	6 11/16	9 11/16	11 11/16	13 11/16	15 11/16	17 11/16	19 11/16	21 11/16	23 11/16	25 11/16	27 11/16	29 11/16
Shipping Weight (lbs)**	10.8	11.5	12.2	12.9	13.7	14.3	15.1	15.8	16.5	17.3	18.1	18.9

^{*}Add 5/16" for all box hydrants except CC units add 2 5/16".

NOTE: Close Coupled models are not recommended for use in freezing climates and cannot use wall clamp.

For more information contact...

WOODFORD MANUFACTURING COMPANY, LLC

2121 Waynoka Road, Colorado Springs, Colorado 80915 • Phone: (800) 621-6032

To view our complete product line visit: www.woodfordmfg.com or email: sales@woodfordmfg.com

^{**} Add 8.5 Lbs for box models.