The Woodford, RHMC-MS Roof Hydrant is intended for irrigation purposes and provide water availability on commercial building roofs in non-freezing mild climate areas. Applications include window washing, cleaning of condenser coils, cooling towers, green roofs and other types of roof top equipment. The RHMC is backflow protected with a field testable ASSE 1052 dual check backflow preventer.

The RHMC-MS *with* Mounting System allows for installation flexibility. It is not necessary to install hydrant when hydrant support is mounted to the roof. The hydrant support utilizes a 3" diameter opening that allows the hydrant to be installed or easily removed at a later time. All necessary mounting hardware for proper installation on a commercial roof is supplied, including a 2 degree shim for pitch adjustment.

Hydrant Features:

- Brass Head casting
- EPDM packing prevents leaking
- Adjustable packing nut brass nut with deep stem guard
- Standard "O" size seat washer
- · Powder coated metal wheel handle
- All hydrant repairs can be made from top without removing hydrant

Specifications:

- Hose Connection Backflow Preventer:
 - Model 50HF with 3/4" hose connection
 - · ASSE 1052 Listed
 - Field Testable Dual Check holds against 125 psi backflow pressure
- 1" N.P.T. male inlet connection.
- 1" U.S. made galvanized pipe.
- Maximum Working Pressure: 125 p.s.i.
- Maximum Temperature: 120° F

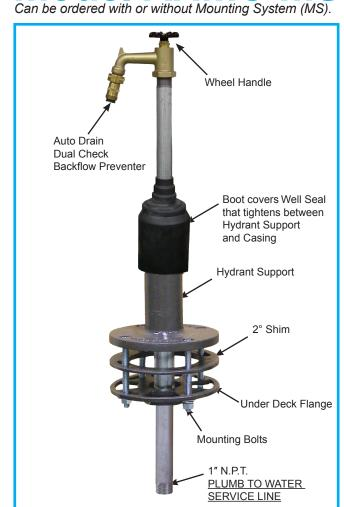
Mounting System: (Can be ordered Separately)

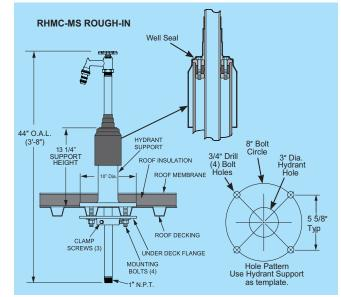
- · Cast iron Hydrant Support
- Cast iron Under Deck Flange
 - 4 bolts draw tight against the roof decking and the hydrant support.
 - 3 clamp screws tighten against the hydrant pipe to secure the hydrant's vertical position through the roof.
- Well Seal seals tight between the hydrant support and hydrant pipe.
- EPDM Boot covers well seal and top of hydrant support.
- 2° Shim is supplied, if needed, for installation on pitched roofs.

Manufactured under U.S. patent 7,472,718, 7,730,901 and patents pending.

For Installation / Troubleshooting Instructions go to www.woodfordmfg.com or call 1-800-621-6032







©2012 WOODFORD Mfg. 0710

Rev. 02/12 Form No. RHMC.103

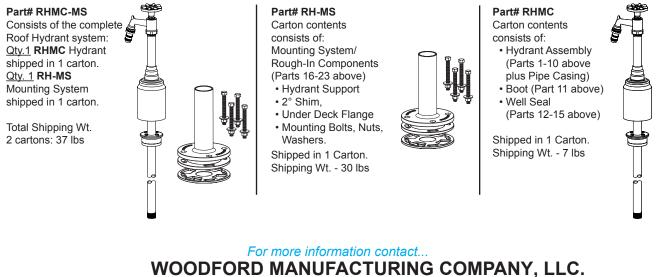




23

MODEL RHMC-MS PARTS LIST		RHMC-MS PARTS LIST	
ITEM	PART#	DESCRIPTION	
1	30002	Handle Screw - Brass	
2	30239	Wheel Handle - Metal	
3	30107	Packing Nut - Brass	
4	30247	EPDM Packing	5
5	30105	Packing Support Washer	
6	30104	Operating Stem	
7	30008	Washer	
8	30009	Washer Screw	
9	10631	RHMC Head	
10	50HF-BR	50HF Backflow Preventer	
11	10608	RH Boot, EPDM	
12	10606	Bolt, Hex Head 1/4-20 X 1 3/4" (4)	
13	10628	Well Seal - 1", Top	
14	10623	Well Seal - 1", EPDM	
15	10629	Well Seal - 1", Bottom	
16	10584	Bolt, Hex Head 5/8-11 X 6" (4)	
17	10579	Hydrant Support, Casting	
18	10581	2° Shim, Casting	
19	10580	Under Deck Flange	
20	10607	Screw, Clamp 3/8-16 Hex Head 1 1/2" Long (3)	
21	10604	Washer, Plain 5/8 (4)	
22	10605	Washer, Lock 5/8 (4)	
23	10585	Nut, Hex 5/8-11 UNC (4)	
	RK-RHMC	Repair Kit (Includes items 1-8)	

When ordering, specify RHMC part number option listed below.



2121 Waynoka Road, Colorado Springs, Colorado 80915 • Phone: (800) 621-6032 • Fax: (800) 765-4115 To view our complete product line visit: www.woodfordmfg.com or email: sales@woodfordmfg.com